

State of Kuwait Central Statistical Bureau


Statistical Review 2012



51st National Day 21st Liberation Day



1962 - 2012






State of Kuwait Central Statistical Bureau

Statistical Review 2012



51st National Day 21st Liberation Day





STATE OF KUWAIT

LOCATION AND AREA

The State of Kuwait is located to the Northwest of the Arabian Gulf, between latitudes °28.30° - °30.06° North and between longitudes °46.30° - °48.30° East. To the North and Northwest, it shares the borders with the Republic of Iraq, to the South and Southwest with the Kingdom of Saudi Arabia and to the East with the Arabian Gulf. Due to the strategic location, it is considered a natural gateway to the Northeast of the Arabian Peninsula which gave it along-standing commercial importance. The area of the State of Kuwait is 17,818 km².



CLIMATE

Due to Kuwait's location in a desert geographic region, its climate is characterized by long dry hot summer and short warm - sometimes rainy - winter. Occasionally, winds blow dust storms during summer months along with a rise in humidity.

ENVIRONMENT

The environment is considered an important axis of comprehensive development. The issue of environment protection has drawn considerable international and local attention, whereby environmental studies became a focus of attention of several agencies in the state such as health, industry, science, engineering and other agencies.



Garbage and Waste

Garbage and Waste	2009	2010
Population Solid Garbage (Ton)	1,153,233	1,408,433
Constructional Waste (Ton)	3,606,804	4,165,855
Commercial and Agricultural Garbage (Ton)	570,428	534,191
Liquid Waste (Gallons)	1,113,781,440	801,034,800

⁻ Source: Kuwait Municipality.

POPULATION

The 2005 Census is one of a series of Censuses conducted in Kuwait since 1957. It is the first in the 21st Century and was conducted in April 2005. The results show that the de-facto population in Kuwait on the night of the count (20/21 April 2005) was conducted (2,193,651) of whom (860,324) are Kuwaitis and (1,333,327) Non-Kuwaitis.

Population by Nationality in Selected Census Years

Year	Kuwaiti	Non-Kuwaiti	Total	% of Kuwaitis
1965	168,793	298,546	467,339	36.1
1975	307,755	687,082	994,837	30.9
1985	470,473	1,226,828	1,697,301	27.7
1995	653,616	921,954	1,575,570	41.5
2005	860,324	1,333,327	2,193,651	39.2



Mid-Year Population by Nationality

Year	Kuwaiti	Non-Kuwaiti	Total
2008	1,072,030	2,337,380	3,409,410
2009	1,102,485	2,340,460	3,442,945
2010	1,133,214	2,433,223	3,566,437
2011	1,164,448	2,467,561	3,632,009

⁻ Source: Public Authority for Civil Information.

VITAL STATISTICS

Vital statistics are considered one of the main components of population statistics where it is used in demographic analysis which is essential in designing social and economic development plans of the state.

Births and Deaths

Year	Nationality	Live Births	Deaths	Natural Increase	Foetal Deaths	
2008	Kuwaiti	32,281	2,992	29,289	177	275
	Non-Kuwaiti	22,290	2,709	19,581	190	219
	Total	54,571	5,701	48,870	367	494
2009	Kuwaiti	32,979	2,945	30,034	161	330
	Non-Kuwaiti	23,524	2,990	20,534	174	266
	Total	56,503	5,935	50,568	335	596
2010	Kuwaiti	33,687	2,873	30,814	194	283
	Non-Kuwaiti	23,846	2,575	21,271	152	213
	Total	57,533	5,448	52,085	346	496

⁻ Source: Ministry of Health.



Marriage and Divorce

Item	Nationality	2008	2009	2010
Marriage Contracts	Kuwaiti	11,539	11,122	10,627
	Non-Kuwaiti	3,170	3,404	3,366
	Total	14,709	14,526	13,993
Divorce Declarations	Kuwaiti	3,737	4,547	4,512
	Non-Kuwaiti	1,170	1,385	1,453
	Total	4,907	5,932	5,965

⁻ Source: Ministry of Justice.

HOUSING

The Government of Kuwait ensures suitable and appropriate dwellings for the Kuwaiti's by providing them with residential units or plots of land and providing them with sufficient loans for building houses.

Buildings and Dwellings In Census Years

Census	Number	Number o	f Dwellings	Total Number	
Years	of Buildings	Private	Collective	of Dwellings	
1965	-	67,517	4,947	72,464	
1970	88,900	113,057	5,123	118,180	
1975	90,712	131,417	6,222	137,639	
1980	107,182	169,704	10,437	180,141	
1985	116,129	219,042	9,772	228,814	
1995	119,856	234,153	17,529	251,682	
2005	165,029	303,045	23,354	326,399	

⁻ Not available.



Housing Services for Citizens

Item	Type of Unit	2008	2009	2010
Residential Applications	House	-	-	652
Planned to be Executed	Plot	-	-	-
Residential Applications	House	-	-	3,160
Under Construction	Plot	-	-	12,537
	Apartment	-	-	70
Executed Residential	House	457	781	652
Applications	Plot	3,154	-	-
Fulfilled Applications (Distributed)		3,611	781	2,035
Total Submitted Applications		8,408	7,868	8,071
Cumulative Applications		82,462	90,330	85,756

⁻ Source: Public Authority for Housing Welfare.

EMPLOYMENT

The rapid growth of the Kuwaiti economy led to the emergence of many varied employment opportunities and consequently, to an increased demand for employment, whether national or expatriate, to meet the employment needs in different areas.

Employees in the Government Sector

2010

Nationality	Gender	Executive Jobs	Gen Occup.	Special Occup.	Tech. Occup.	Serv. Occup.	Total
Kuwaiti	Male	455	87,783	9,878	366	2,085	100,567
	Female	32	113,184	3,973	75	578	117,842
Non-Kuwaiti	Male	56	5,898	42,762	37	135	48,888
	Female	1	721	30,763	4	0	31,489
Total	Male	511	93,681	52,640	403	2,220	149,455
	Female	33	113,905	34,736	79	578	149,331

⁻ Source: Statistic Bulletin of the Employees in the Government Sector as in 30/6/2010.

Employees in the Private Sector

X 7		Kuwaiti			Non-Kuwaiti		
Year	Male	Female	Total	Male	Female	Total	
2006	13,548	8,460	22,008	947,985	62,251	1,010,236	
2007	16,454	11,792	28,246	1,048,474	69,588	1,118,062	
2008	17,951	13,750	31,701	1,074,426	74,906	1,149,332	

⁻ Source: Study on the Basic Features of the Expatriate and National Labor, as in 30/6.



Unemployed Kuwaitis by Type and Duration of Unemployment

	Duration of	Gender			
Year	Unemployment (by months)	Male	Female	Total	
2010	T TELL (1,375	1,621	2,996	
2011	Less Than 6	2,437	3,190	5,627	
2010		1,052	1,823	2,875	
2011	6 - 11	1,054	2,805	3,859	
2010	44	1,297	10,098	11,395	
2011	12 and More	1,234	9,853	11,087	
2010		7	0	7	
2011	Not Stated	0	0	0	
2010	m . 1	3,731	13,542	17,273	
2011	Total	4,725	15,848	20,573	

⁻ Source: Civil Service Commission as in 20/4/2010, 2011.

AGRICULTURE, LIVESTOCK AND FISHERY

Agriculture plays an important role in the economies of different countries. Its contribution in economic development is evident through meeting the additional demand for food that results from population growth. The State of Kuwait endeavors to improve the agricultural sector and encourages farmers by assisting them financially, and providing them with agricultural services to develop this sector and make it an important source of national income.

Production of Crops by Area, Quantity and Value

	2	2008/2009			2009/2010		
Item	Area	Prod .	Value	Area	Prod .	Value	
	(in Donum*)	(in Ton)	(in 000 KD)	(in Donum*)	(in Ton)	(in 000 KD)	
Winter Crops	63,870	202,435.0	17,014	65,624	205,910.4	17,082	
Summer Crops	17,466	37,568.5	3,737	21,391	44,253.2	4,363	
Semi-Perennial Crops	37,861	318,909.0	8,136	53,457	468,787.0	11,992	
Greenhouses Crops	21,805	167,856.0	19,778	23,636	155,883.9	20,433	
Grand Total	141,002	726,769	48,665	164,108	874,834.5	53,870.6	

^{*} Donum = one thousand square meter.



Livestock and Poultry in Agricultural Holdings

Туре	2007/2008	2008/2009	2009/2010
Cows	32,931	35,822	35,705
Sheep	425,289	454,878	460,213
Goats	171,218	181,611	178,703
Poultry	36,072,643	40,901,537	30,559,278
Camels	8,907	10,385	10,327









Local and Imported Fish Sold at The Markets

	Who	olesale Mar	Retail Markets				
Year	Year Quantity		Average Price	Quantity	Value	Average Price	
	(in Ton)	(in 000 KD)	(in KD)	(in Ton)	(in 000 KD)	(in KD)	
2008	7,869	12,654	1.608	2,760	5,515	1.998	
2009	10,442	18,418	1.764	3,211	6,671	2.078	
2010	15,327	28,927	1.887	5,054	11,535	2.282	



OIL

Petroleum and Natural Gas Sector represents the main Natural resource, and are considered to be the main source of National revenue of the country. Exporting Oil marked the beginning of a new era in which Oil Sector began to play a key role in the growth of the National economy.

OIL in KUWAIT

- 1938 Oil was discovered by Kuwait Oil Company in Burgan Oil Field, but the first shipment was exported in 1946.
- 1949 Ahmadi Harbor 's South Pier was completed together with a refinery of 25,000 b/d daily capacity, Electricity Production Station and a Water Desalination Plant.
- 1955 Oil was discovered in the Rawdatain Field North of Kuwait.
- 1959 Oil was discovered in the Managuish Field 21 miles west of Burgan, which started production in 1960.
- 1965 One milliard ton of Oil was produced by now.
- 1991 The first shipment of Kuwaiti crude Oil was exported in August, weighing 260 thousand ton, after one-year halt caused by the Iraqi Invasion which destroyed in and set fire the Oil fields.
- 1999 On October 11th, Kuwait and South Korea signed two Oil agreements on boosting cooperation in the field of Oil and Kuwait provides Korea 210 thousands ton of coal Oil yearly.
- 2004 Kuwait raises its production up to 2.7 million barrels daily.
- 2005 The Organization of Petroleum Exporting Countries (OPEC) meeting was held in Kuwait on Monday $12^{\rm th}$ of December.
- 2006 Natural Gas was discovered in Kuwait at the first time in a large quantity on Monday 6th of March.
- 2007 Kuwait Oil price registered its peak ever on Monday 26th of November as it reached \$89.03 per barrel.
 - On 30 April large quantities of light crude Oil and Associated Gas were discovered in Al-Dhabi area (North Kuwait).
- 2008 Kuwait crude Oil price registered its highest historical level on Friday 4^{th} of July as it reached \$136 per barrel. The price started falling at the beginning of August and reached its lowest level of \$35.62 per barrel on Friday 19^{th} Dec.
 - On December 3rd Kuwait Oil Tanker Company project for establishment of six liquefied gas tanks buried under ground in Shuaiba Industrial Area was opened. On August 17th, Equate Petrochemical Company announced the beginning of
- 2009 On August 17th, Equate Petrochemical Company announced the beginning of Commercial operations of ethyl benzene and styrene Mwenmr plant of Kuwait styrene company with a production capacity of up to 450 thousand metric tons annually. This is the first time this product is produced in Kuwait.
- 2010 On 13th of October the production capacity of Kuwait Oil Company has reached three Million barrels per day for the first time as an actual production. October 19th was the opening of the natural gas technical facility from the acid gases in the accompanying field «Al-Managish» in west of Kuwait with a production capacity between 40-60 Million standard cubic feet of gas.
- 2011 The number of tankers in the fleet of Kuwait Oil Tankers Company reached 24 in October 2011.

Source: Kuwait News Agency (Kuna)

Production and Exports of Crude Oil, Natural Gas and Refined Petroleum Products (000 Barrel)

Item		2008	2009	2010
Production	Crude Oil	979,436	825,485	843,925
	Natural Gas*	489,718	412,744	421,963
	Refined Petroleum Products	369,854	391,216	368,257
Exports	Crude Oil	636,345	492,168	-
	Refined Petroleum Products	258,760	281,292	-

⁻ Source: Ministry of Oil.

^{*} Million Cubic Feet.

INDUSTRY

Industry plays an important role in economic development in Kuwait as it supplies, the economy with different kinds of goods and services. The government encourages the expansion of industry by giving loans, providing necessary infrastructure facilities and supporting the newly established industries.

Production and Sales of Selected Manufactured Products

	2009)	2010		
Major Industries	Production	Local Sales	Production	Local Sales	
Flour (in 000 Ton)	273.3	240.5	269.3	236.5	
Macaroni (in 000 Ton)	13.7	7.7	15.9	8.4	
Bread (in 000 Ton)	117.4	116.4	117.8	117.8	
Bran (in 000 Ton)	66.9	73.7	66.9	74.2	
Biscuits (in 000 Ton)	3.6	3.2	2.7	2.8	
Oils and Fats (in 000 Ton)	28.9	27.0	32.2	29.3	
Ammonium Hydroxide (in 000 Metric Ton)	407.2	0.9	611.8	0.2	
Chlorine Gas (in 000 Ton)	24.5	14.1	21.8	13.2	
Caustic Soda (in 000 Ton)	36.9	10.1	35.5	10.1	
Urea (in 000 Metric Ton)	653.8	4.3	964.9	5.0	
Slabs/All Types (in Million M²)	1.5	1.5	1.3	1.2	
Light and Lime Bricks (in 000 M³)	642.2	331.5	580.1	290.8	
Ready Mixed Concrete (in 000 M³)	326.7	326.7	393.5	393.5	
Concrete Pipes (000 LM)	92.4	98.6	78.1	37.7	


⁻ The data represents the production of some industrial companies inside the state of Kuwait.





WATER AND ELECTRICITY

The State provides unlimited support to the Water and Electricity Sectors through establishment and development of new stations and upgrading existing stations. The State is also keen on raising the awareness of citizens and residents in the means of rationalization in consumption of these two important resources.



Production and Consumption of Water (Million Gallon)

Generation and Consumption of Electricity (Million Kilo Watt/Hour)

Item	2007	2008	2009	2010
Potable Water				
Net Production	113,091	119,878	123,046	125,279
Net Consumption	113,082	120,005	122,904	125,304
Brackish Water				
Production	32,315	29,284	28,334	22,628
Consumption	23,841	18,985	21,447	18,456
Electricity				
Produced	48,756	51,749	53,218	57,028
Consumed	42,586	45,233	46,603	50,136

⁻ Source: Ministry of Electricity and Water.

FOREIGN TRADE

Foreign trade statistics of Kuwait cover all goods Exported and Imported from and to the State of Kuwait. International trade data are compiled, tabulated and presented according to the Harmonized System Manual for classification of goods (HS).

Value of Exports and Imports (Million KD)

*7	National Exports		Re-	Total		
Year	Petroleum	Others	Exports	Exports	Imports	
2007	16,777	648	342	17,767	6,062	
2008	22,178	821	460	23,459	6,679	
2009	13,479	990	466	14,935	5,723	
2010	16,588	1,085	286	17,959	6,499	



Trade Exchange Between Kuwait and G.C.C. Countries (000 KD)

Country	20	08	20	09	2010		
	Imports	Exports	Imports	Exports	Imports	Exports	
U.A.E.	264,106	185,408	249,661	168,474	289,446	173,864	
Bahrain	36,793	45,227	28,874	41,225	38,702	29,674	
Saudi Arabia	374,615	114,175	346,504	127,011	344,324	140,398	
Oman	27,164	16,036	21,500	18,875	25,952	24,059	
Qatar	13,502	55,903	9,478	42,296	25,712	36,060	
Total	716,180	416,749	656,017	397,881	724,136	404,055	

TRANSPORT AND COMMUNICATIONS

It is evident that the transport and communications sector plays a vital role in people and nations life. Because of Kuwait's distinguished geographical location and its desire to strengthen its ties with the countries in the region and the world, it has given transport and communications sector increased attention to upgrade it to a level parallel-as far as possible- to that of the developed countries.



Arrivals and Departures by Land, Sea and Air

Item	Nationality	2009			2010		
	Nationality	Land	Sea	Air	Land	Sea	Air
Arrivals	Kuwaiti	2,143,191	2,105	1,089,281	2,098,814	1,798	1,223,059
	Non-Kuwaiti	2,627,256	33,619	2,426,906	2,668,800	27,228	2,511,757
	Total	4,770,447	35,724	3,516,187	4,767,614	29,026	3,734,816
Departures	Kuwaiti	2,138,724	2,385	1,109,911	2,093,557	2,017	1,234,490
	Non-Kuwaiti	2,627,665	35,085	2,410,019	2,674,940	29,469	2,438,486
	Total	4,766,389	37,470	3,519,930	4,768,497	31,486	3,672,976

⁻ Source: Ministry of Interior.

Available Internet Lines and Internet Subscribers

Year	Available Internet Lines	Internet Subscribers	Internet Users		
2008	105,863	349,351	*501,625		
2009	235,514	520,367	820,601		
2010	189,500	535,593	714,423		

⁻ Source: Internet Companies.

^{*} Data Does Not Include All Companies.

EDUCATION

Education is fundamental pillar of overall development as it provides the human capital which is the most important element in economic development. The government ensures education throughout the various educational stages.

Schools and Institutes by Educational Level

2010/2011

Item	Schools	Classrooms	Students	Teachers	
Government Educa	tion				
Kindergarten	200	1,793	44,630	5,277	
Primary	251	5,304	131,892	20,906	
Intermediate	201	4,517	108,854	16,316	
Secondary	136	2,928	67,951	11,461	
Total	788	14,542	353,327	53,960	
Vocational Education	n				
Religious Institutes	9	120	2,821	599	
Scholarships *	2	9	177	-	
Special Training	29	249	1,746	1,215	
Total	40	378	4,744	1,814	
Private Education*	*				
Kindergarten	101	1,148	33,133	1,787	
Primary	132	2,923	91,396	5,018	
Intermediate	130	1,820	54,399	2,991	
Secondary	97	1,123	30,939	2,758	
Total	460	7,014	209,867	12,554	

⁻ Source: Ministry of Education.

⁻ Not available.



^{*} Includes number of teachers of scholarships.

^{**} Not include the schools for special needs.

Kuwait University Students

2010/2011

			First Second mester Semester				nmer iester
Item	Nationality	Male	Female	Male	Female	Male	Female
Newly	K	2,169	4,649	260	335	Not Ap	plicable
Admitted	N.K	283	463	38	66	Not Ap	plicable
	K	7,765	17,818	7,408	16,934	4,777	10,203
Registered	N.K	1,158	1,896	1,129	1,845	692	1,124
Graduates	K	343	1,030	572	1,319	225	404
	N.K	41	88	63	147	16	36

⁻ Source: Kuwait University.



Private Universities and Colleges Students

2009/2010

		First Semester		Second Semester		Summer Semester	
Item	Nationality	Male	Female	Male	Female	Male	Female
Newly	K	1,428	1,728	511	505	105	58
Admitted	N.K	640	701	219	282	19	10
D : 4 1	K	4,178	5,473	3,996	5,179	2,182	2,577
Registered	N.K	2,294	2,706	1,868	2,416	591	679
Graduates*	K	268	229	435	470	101	94
	N.K	110	94	224	277	38	42

⁻ Source: Ministry of Higher Education. * Includes Bachelor, Diploma and Master Degrees Graduates.

Applied Education Graduate

2009/2010

	First Semester		Second Semester		Summer Semester	
Nationality	Male	Female	Male	Male Female		Female
Kuwaiti	586	1,183	446	880	411	706
Non-Kuwaiti	171	294	119	215	134	193
	Trainin	g Centers a	nd Speci	ial Courses	i	
Kuwaiti	698	830	1,578	1,864	-	-
Non-Kuwaiti	41	137	93	328	-	-

⁻ Source: Public Authority for Applied Education and Training.

Eradication of Illiteracy and Adults Education Centers

			Number of Participants							
						Adı	ults Ed	lucatio	on	
			Eradi o Illite	f	Intern	nediate	Secoi	ıdary	Reli	ening gious cation
Year	No. of Centers	Gender	K	N.K	K	N.K	K	N.K	K	N.K
	37	M	516	327	4,332	969	4,075	1,717	317	108
2007/ 2008	44	F	749	1,141	1,420	1,358	2,672	1,515	338	145
	81	T	1,265	1,468	5,752	2,327	6,747	3,232	655	253
	41	M	470	375	3,818	1,069	2,646	1,985	279	91
2008/ 2009	46	F	765	985	1,267	1,223	2,321	1,206	343	153
	87	T	1,235	1,360	5,085	2,292	4,967	3,191	622	244
	42	M	487	326	4,331	1,193	5,224	3,229	262	76
2009/ 2010	46	F	839	894	1,466	1,271	3,076	1,744	350	120
	88	T	1,326	1,220	5,797	2,464	8,300	4,973	612	196
	44	M	394	307	3,995	1,157	8,017	2,928	304	79
2010/ 2011	45	F	751	772	1,396	1,173	3,461	1,680	270	101
	89	T	1,145	1,079	5,391	2,330	11,478	4,608	574	180

⁻ Source: Ministry of Education.

⁻ Not available.


HEALTH

The State of Kuwait is keen to provide full and free of charge high quality health services to the citizens, and to the residents through medical insurance. These health services surpass-as regards quality and comprehensiveness, the most advanced countries in this field.

Hospitals, Beds and Medical Staff

Item	2008	2009	2010
Government Sector			
Hospitals (General and Specialist)	15	15	15
Health Care Centers (General Medicine)	80	85	86
Beds	5,614	6,072	6,338
Physicians	4,995	5,340	5,680
Dentists	961	1,054	1,123
Outpatients	1,950,247	2,117,149	2,294,882
Item	2008	2009	2010
Private Sector			
Hospitals	8	9	9
Beds	687	802	808
Physicians and Dentists	551	662	714
Outpatients	1,390,525	1,617,847	1,750,690
Item	2008	2009	2010
Oil Companies			
Hospitals	3	3	3
Beds	193	197	209
Physicians and Dentists	177	184	190
Outpatients	545,664	638,309	581,769

⁻ Source: Ministry of Health.



HOTELS, CULTURAL AND RECREATIONAL SERVICES

Cultural institutions such as museums and public libraries play a significant role in educating the public and preserving the human heritage of the society. Tourism statistics draw considerable international attention by virtue of being one of the components of the national economy.

Item	2008	2009	2010
Public Libraries	27	27	27
Hotels	84	86	89
Rooms	6,175	6,484	7,066
Beds	13,075	13,612	14,663
Suites	1,226	1,152	1,298
Guests	259,411	*296,949	**207,061
Tourist Nights	341,095	*314,342	**233,935
Museum Visitors	53,198	58,956	74,260
Al-Messila and Al-Aqeila Beaches Visitors	331,028	305,627	305,137
Sea Clubs Visitors	30,950	42,400	54,102
Parks Visitors	138,000	126,500	129,600
Skating Hall Visitors	182,579	172,814	166,532
Entertainments City Visitors	591,426	493,362	487,768

⁻ Source: Ministry of Education, Touristic Enterprises Company and Hotels.

^{**}Provisional Data.



^{*}Revised Data.

GOVERNMENT AID FOR FAMILIES

The State of Kuwait is keen to secure social welfare and developing its services in all fields. This will provide citizens with better living conditions and deepen social solidarity and protect them from the problems that threaten their stability and hinder their creative interaction.

Item	2008	2009	2010
Number of Families	24,528	27,077	29,445
Value of Aid (000 KD)	105,266	129,235	135,422
Average Family Share (000 KD)	4.29	4.77	4.59

⁻ Source: Ministry of Social Affairs and Labour.





CIVIL SOCIETY ORGANIZATIONS IN THE STATE OF KUWAIT

The State of Kuwait attaches great importance enhancing the developmental role of civil society organizations. Civil Society Organizations in the State of Kuwait have varied specialized covering professional, charitable and specialized fields (Health - Social - Economic).

2006 - 2010

Association	2006	2007	2008	2009	2010
Associations of Public Benefit	70	70	69	69	74
Associations of Charities	9	10	10	10	10
Charitable Endowment	33	41	56	67	67

⁻ Source: Ministry of Social Affairs and Labour.





PRICES AND INDEX NUMBERS

The aim of prices and index numbers statistics is to provide actual data about prices of goods and services at different transaction stages in a manner that allows monitoring changes that take place over periods of time and at different local markets.

Wholesale Price Index Numbers (Base Year 1980 = 100)

	Stage of Processing			By End - Use			
Year	Raw Materials	Intermediate Products	Finished Goods	Production Materials	Consumer Goods	Capital Goods	
2008	219.3	234.6	193.0	171.6	236.7	182.7	
2009	222.9	220.7	198.6	158.6	247.7	176.7	
2010	234.6	230	210.2	171.1	257.9	187.5	
2011	243.2	241	216.5	183.2	262.6	194.2	

Consumer Price Index Numbers (Base Year 2000 = 100)

Major Groups of Goods	2009	2010	2011	% Change between (2010 - 2011)
General Index	136.0	141.4	148.2	4.8
Food	149.6	162.1	177.7	9.6
Beverages and Tobacco	159.1	167.9	163.6	-2.6
Clothing and Footwear	144.7	151.7	156.9	3.4
Housing Services	137.7	143.8	149.2	3.8
Household Goods and Services	129.8	132.9	138.6	4.3
Transportation and Communication	114.9	113.4	115.9	2.2
Educational and Medical Care	151.3	155.0	161.0	3.9
Other Goods and Services	133.0	137.9	142.7	3.5





FINANCIAL SECTOR

This section on the Financial Sector presents Banking and Monetary statistics related to the Central Banks and the other Local Banks assets and liabilities, as well as the banks deposits.

Assets and Liabilities of Local Banks (Million KD)

Item	2008	*2009	**2010
Assets			
Cash	161.4	168.1	163.7
Deposits on Demand with the Central Bank	371.3	224.8	78.1
Claims on Government	1,996.4	1,921.7	1,910.3
Claims on Private Sector	25,450.3	27,018.7	27,527.2
Foreign Assets	8,796.0	7,354.1	7,274.1
Local Interbank Deposits	671.9	854.7	906.3
Time Deposits with Central Bank	97.3	872.6	1,373.7
Other Assets	1,321.9	889.0	804.3
C.B.K Bonds	374.5	1,017.0	1,344.1
Total Assets	39,241.0	40,320.7	41,381.8
Liabilities			
Private Sector Deposits	21,242.4	24,120.1	24,791.3
Government Deposits	3,535.1	3,984.3	3,818.3
Foreign Liabilities	5,698.7	2,921.8	2,991.4
Own Funds	4,599.9	4,903.8	5,879.4
Local Interbank Deposits	664.5	846.8	840.1
Other Liabilities	3,500.4	3,543.9	3,061.3
Total Liabilities	39,241.0	40,320.7	41,381.8

⁻ Source: Central Bank of Kuwait, Quarterly Statistical Bulletin.

The Percentage Contribution of Oil and Non-Oil Sectors in Gross Domestic Product (GDP) at Current Prices (Million KD)

Year	Oil Sector	%	Non-Oil Sector	%
2008	23,508.1	59.33	16,111.7	40.67
*2009	14,992.1	49.19	15,485.7	50.81
**2010	18,287.6	51.32	17,346.1	48.68

^{*}Revised Data.

^{*}Revised Data.

^{**}Provisional Data.

^{**}Provisional Data.

NATIONAL INCOME AND **EXPENDITURE**

Estimates of principal aggregates of National Accounts at current prices are a product of the efforts made by the C.S.B in developing basic data and revising the methodology of compilation and estimation of National Accounts System.

Major National Accounts Indicators (Million KD)

Item (At Current Prices)	2008	*2009	**2010
Gross Domestic Product	39,619.8	30,477.8	35,633.7
Gross National Product	42,507.8	32,471.8	37,876.7
National Disposable Income	37,234.3	26,291.5	31,670.1

^{*}Revised Data.

Average Per Capita from the Main Economic Aggregates

(KD)

Item (At Current Prices)	2008	*2009	**2010
Per Gross Domestic Product	11,511	8,745	9,993
Per Gross National Product	12,350	9,318	10,622
Per National Disposable Income	10,818	7,544	8,881

^{*}Revised Data.

Government Revenues and Expenditures (Million KD)

Item	2008/2009	2009/2010	2010/2011
Revenues	21,005.80	17,687.94	21,501.99
Expenditures	18,262.20	11,250.71	16,221.00

^{**}Provisional Data.

^{**}Provisional Data.

LOANS FROM THE STATE OF KUWAIT CATEGORIZED BY GROUPS OF COUNTRIES

The State of Kuwait contribute through the Kuwaiti Fund for Arab Economic Development, in the relief efforts of the Arab countries and developing countries through loans that fund relief projects and train national cadres from these countries. The State of Kuwait is keen on participation all in efforts that consolidate international Fraternity and cooperation.

2009 - 2010

	2009		2010			
		Value			Value	
Groups of Countries	No. of Loans	Million K.D	Million U.s	No. of Loans	Million K.D	Million U.s
Arab Countries	298	2,385	8,109	304	2,481	8,431
African Countries	143	756	2570	246	777	2,639
Asian and European Countries	203	1,127	3,833	209	1,176	4,001
Latin American and Caribbean Sea Countries	38	108	368	39	111	378
Total	682	4,376	14,880	798	4,545	15,449

⁻ Source: Kuwaiti Fund for Arab Economic Development.





IMPORTANT TELEF	PHONES
Amiri Diwan	1888881 - 25398888 - 25399100
Diwan of H.H.Crown Prince	1800000
National Assembly	22455422/6
Council of Ministers	22221314 - 1800008
Ministries	
Public Works	25385560 - 25385520/30
Awqaf and Islamic Affairs	22480000
Information	22326000
Commerce and Industry	22480000
Education	24839727/455
Higher Education	1882020
Foreign Affairs	22425141/9 - 22425185
Interior	22484300 - 22430500
Defence	24848300
Social Affairs and Labour	22480000
Health	24877422 - 24877219
Justice	22480000
Electricity and Water	25371000
Oil	24995000
Finance	22480000
Communications	24819033
Government Authorities and Instit	utions and Companies
Central Statistical Bureau	22428200
The Higher Council for Planning and Development	22421671 - 22430398
General Administration of Customs	24843490
Kuwait International Airport	24336699 - 1888180
National Council for Culture, Arts and Literature	22416006
Kuwait Municipality	22449001/9
Public Authority for Minor Affairs	22313000
Public Authority for Agriculture and Fishing	24744660
Kuwait Investment Authority	22485600
Public Authority for Applied Education and Training	1806611
Public Authority for Civil Information	1889988
Public Authority for Youth and Sports	24996300 - 24996000
Public Authority for Industry	25302222
The Public Institution for Social Security	22994000/114
Public Authority for Housing Care	25301000
Saving and Credit Bank	1810000 - 22411301

1814444 - 22449200

25757257 - 22240225

24965555 - 1806806

24812622 - 24812531

22333333

24957000

24831274

1880001

1881100

1800088

24836100

Central Bank of Kuwait

Civil Service Commission

Kuwait National Petroleum Company

Kuwait Public Transports Company

Kuwait Institute for Scientific Research

Touristic Enterprises Company

Central Tenders Committee

Kuwait Ports Authority

Zakat House

Audit Bureau

Palace of Justice

Kuwait Airways	1802050 - 22412000
Fatwa and Legislation Department	22448273 - 22448271
Kuwait University	24988888
Kuwait Foundation for the Advancement of Sciences	22425898
Kuwait Chamber of Commerce and Industry	1805580
Arab Fund for Economic and Social Development	24959000
Kuwait National Commission for E.S.C.	22406701
Public Authority for Environment	24920269
Kuwait Society for the Advancement of Arab Children	24748250/479
Petrochemical Industries Co.	23260606
Kuwait Oil Tankers Co.	22455455
Kuwait Oil Co.	23989111

Other Important Telephones

City Information	101
Internal Processes	112
Time Information	113
Climate	104
Kuna	120
Zain	107
Wataniya Telephone	121
Viva	102
Airport Information	1888180/180
Fire Department Center	22432111
General Post Office	22424870
Traffic Operations	24832188
Coasts Guard Operations	1880888
Emergency of Electricity and Water	152

Hospitals and Specialised Health Centers

Amiri Hospital	22450005
Al-Sabah Hospital	24812000 - 24815000
Mubarak Al-Kabeer Hospital	25312700
Al-Adan Hospital	23940600
Al-Farwaniya Hospital	24888000
Al-Jahra Hospital	24575300
Maternity Hospital	24843100
Physical Medicine and Rehabilitation Hospital	24874339
Al-Razi Hospital	24846000 - 2484116
Ibn-Sina Hospital	24840300
Al-Babtain Center for Singes	24810722
Hussain Makki Juma Center	24849100
Abdulazeez Al-Rashed Center for Sensitivity	24849252
Psychological Medicine	24843900
Infectious Diseases Hospital	24870133
Chest Diseases Hospital	24849400
Al-Hadi Hospital	1828282
New Dar Al-Shifa Hospital	1802555
Al-Salam International Hospital	1830003
New Mowasat Hospital	25719102/3
Al-Rashed Hospital	25624000
London Clinic Hospital	1883883
Royal Hayat Hospital.	25360000

Emergency (**Electricity**)

City Electricity Emergency	24847329 - 24847041
Salmiya Electricity Emergency	25712259 - 25711130
Khaitan Electricity Emergency	24722935 - 24722937
Shuwaikh Emergency	24831792 - 24831781
Fahaheel Emergency	23915300 - 23911333
Al- Jahra Emergency	24578380 - 24578568

Automobiles Clubs

Gulf Automobiles and Association	22424745
Kuwait International Automobiles Club (KT)	24827521/4/6

Governorates

Capital Governorate	22421514 - 22446099
Hawalli Governorate	22627000 - 22628000
Al-Ahmadi Governorate	23989222 - 555/666
Al-Jahra Governorate	22455422/7
Al-Farwaniya Governorate	243438000 - 24310668
Muharak Al Kahaar Cayarnarata	25112556/7

Embassies

U.A.E.	22521427
the Kingdom of Bahrain	25318530/2/3
Saudi Arabia	22550024 - 22541025
Oman	22561956/7
Qatar	22513606 - 22523107
Republic of Syria	25396560 - 25396559
Republic of Lebanon	104 - 22562103
Arab Republic of Egypt	22519955/6
Republic of France	22582020
People's Republic of China	25333340
United Kingdom	22594320
U.S.A.	22591001
Japan	25309400

Banks

National Bank of Kuwait	22422011 - 1801801
The Gulf Bank	22449501/2 - 1805805
Kuwait Finance House	22445050 - 1803333
Al-Ahli Bank of Kuwait	22411101 - 1899899
Commercial Bank of Kuwait	22990000 - 1888225
Bank of Bahrain and Kuwait	22417140
Bank Alahli United	1802000
Burgan Bank	1804080 - 22988000
Boubyan Bank	1820082
Kuwait International Bank	1888999

Insurance Companies

Al-Ahleia Insurance Company	22240033
Gulf Insurance Company	1802080
Kuwait Insurance Company	22420135
Warba Insurance Company	1808181

Airlines Companies

Kuwait Airways Corporation (Head Office)	22412000
Kuwait Airways Corporation (Reservation)	171
Al-Arabia Airlines	22449824
Al-Jazera Airways	24333304
Gulf Airlines	22243777
Emirates Airlines	22921555
Saudi Arabian Airways	22426310
Syrian Arab Airways	22423117/8/9
Egypt Airways	22421603/8
Middle East Airlines (M.E.A.)	22448198
Pakistan International Airways	22421043/40
Indian Airlines	22456700
Italian Airways	22414404/03
British Airways	24728323
Swiss Airlines	22405235/36
France Airlines	22471356/7/8
German Airlines (Lufthansa)	22422493
Olympic Airlines	22420002

Hotels and Resorts

Kuwait Sheraton	22422055 - 1835555
Marriott	22455550
Le Royal Tower	22510999 - 1831831
Regency Palace	25728000 - 25766666
Radisson SAS	25756000
Safier International	22530000/3000
Al-Raya	22997999 - 22997000
Marina	22244970
Al-Mansher Rotana	23931000
Holiday Inn	1844000 - 1847777
Ramada Kuwait.	24894495 - 1821111
Crown Plaza	24742000/100
Kuwait Continental	22527300
New Park	25634200 - 25627931
The International Hotel	25741788 - 25725310
The Second House	22532100/378
Hala Motel	22545107 - 22553209
Al-Bastaki International	22552012 - 22555081
Messila Beach	25650642 - 25651758
Palms	25646266 - 1824060
Movenpick	24610033 - 22253100
Hilton Resort	23725500 - 22256222

Newspapers

Al-Watan	24840451/2/3
Al-Qabas	24812822
Al-Anba'a	24830322
Al-Seyassah	24813566
Al-Rai	1880880
Al-Jareeda	1828111
Al-Nahar	1832020
Alam Al-yawm	24613333
Al-Dar	22264266
Al-Wasat	24645000

1- GENERAL STATISTICE:

- Annual Statistical Abstract.
- Statistical Review

2- POPULATION STATISTICS:

- General Population Census.
- General Building and Dwelling Census.
- General Establishments Census.
- Annual Bulletin for Vital Statistics (Births and Deaths).
- Annual Bulletin for Vital Statistics (Death Causes).
- Annual Bulletin for Vital Statistics (Marriage and Divorce).
- Government Employees.
- Main Features of National Employment in the Private Sector.
- Main Features of Expatriate Labour Employment in the Private Sector.

3- ECONOMIC STATISTICS:

- Capital Formation Statistics
- Economic Statistical Indicators for Private Sector in Kuwait's Economy.
- Movements of Economic Indicators in the State of Kuwait.
- Revised Provisional Estimates- National Account (Current Prices).
- Revised Provisional Estimates- National Account (Constant Prices).
- Government Finance Statistics.
- National Accounts Statistics.
- National Accounts (Input/Output Tables).
- Annual Survey of Establishments Retail and Wholesale Trade.
- Annual Survey of Establishments Construction.
- Annual Survey of Establishments Industry.
- Annual Survey of Establishments Non Financial Services.
- Annual Survey of Establishments Financial Services.
- Annual Survey of Establishments Private non-profit institutions serving household.
- Building Permits issued and Building Statistics.
- Consumer Price Index Numbers.
- Price Index Numbers Wholesale.
- Quarterly Bulletin for Retail Prices.
- Quarterly Bulletin for Wholesale Prices.

4. TRADE, TRANSPORT, SERVICES STATISTICS:

- Yearly Bulletin of Foreign Trade Statistics.
- Monthly Bulletin of Foreign Trade Statistics.
- Time Series of Foreign Trade Statistical.
- Social Statistics.
- Annual Statistical Bulletin of Transport and Communication.
- Annual Agriculture Statistics.
- Fisheries Statistics.
- Statistical of the Environment

COPIES CAN BE OBTAINED FROM:

CENTRAL STATISTICAL BUREAU PUBLICATIONS AND DISSEMINATION

Department Director:

+965 22426760

Publication Section:

+965 22437022

Distribution Section:

+965 22427569


Fax:

+965 22430470

P.O. BOX : Safat 26188 Postal Code : 13123 Kuwait

Email ppd@cso.gov.kw

Web www.cso.gov.kw





Publications and Dissemination Department